## CORDOVA RECREATION & PARK DISTRICT OPTIMIZED PLAN

### **Board of Directors**

August 17, 2022



www.crpd.com/**OptimizedPlan** 











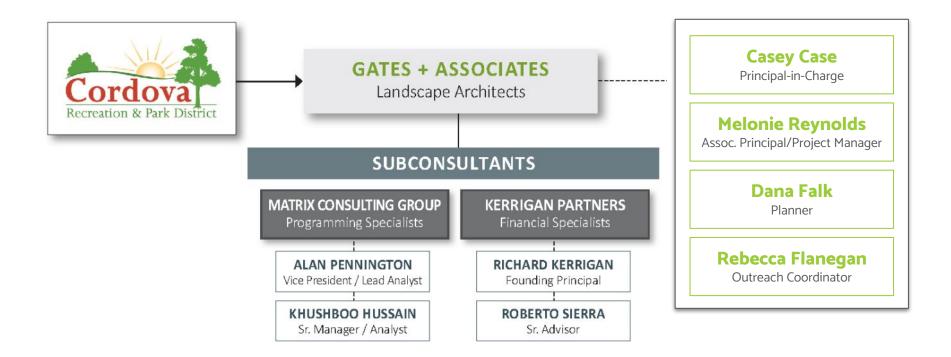
**MEETING PURPOSE:** To introduce the Optimized Plan, planning process and project schedule.

### 1. INTRODUCTIONS

- 2. ABOUT THE PROJECT
  - a. Intent
  - b. Purpose
  - c. Process & Timeline
- **3. COMMUNITY ENGAGEMENT**
- 4. NEXT STEPS
- 5. QUESTIONS & COMMENTS



## **INTRODUCTIONS**





### What is an OPTIMIZED PLAN?

An Optimized Plan is a concise, user friendly, actionable document that provides guidance for CRPD over the next 10+ years.

The plan will determine **current and future residents' needs** in order to ensure **equitable access** to CRPD's parks, facilities, programs, services and recreational opportunities.





### INTENT

**CRPD** Mission:

# Lead the region in recreation and parks through **excellence** and **transparency** in serving the needs of our **diverse and growing community**.

**CRPD** Vision:

### Empower and engage community pride by being safe, responsive, accessible, innovative and sustainable.

SAFE

Strengthen and elevate the vitality of our community through well-maintained and secure public spaces. RESPONSIVE

Initiate meaningful collaboration and communication with integrity to foster stewardship and trust.

#### ACCESSIBLE

Develop inclusive environments to cultivate participation and interaction.

#### **INNOVATIVE**

Advance skills and incorporate modern trends and ideas to identify better solutions.

#### **SUSTAINABLE**

Protect current District resources while providing for future generations.

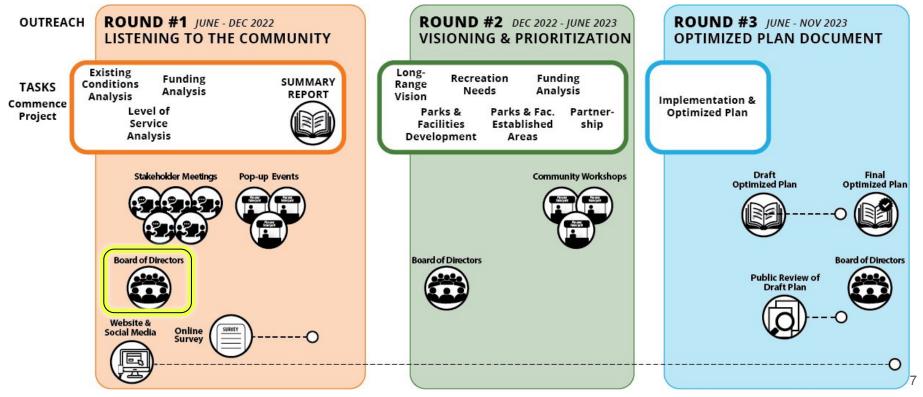


### PURPOSE

- Develop a **forward-looking, implementable plan** that reflects public desires, establishes a compelling vision and guides CRPD for the next 10+ years
- Empower and motivate District residents to participate in the planning process through **robust community engagement**
- Conduct a comprehensive **Needs Assessment** that accurately reflects CRPD's growing & increasingly diverse population and evaluates the 2014 approved Level of Service (LOS)
- Evaluate and prioritize implementation of **proposed facilities and opportunity sites**
- Realistically address **capital and maintenance funding** available in CRPD's different district areas
- Craft recommended actions to achieve synchronization with Land Authority Policies, California Environmental Quality Act (CEQA) requirements, and Climate Action Mandates.

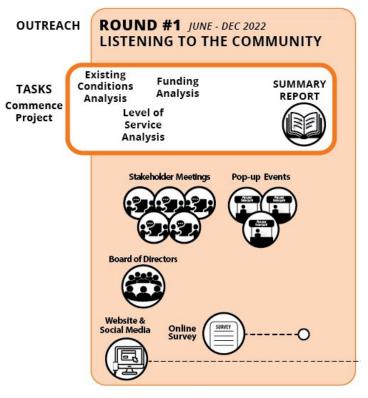


### **PROCESS & TIMELINE**





### **PROCESS**



### LISTENING TO THE COMMUNITY

- Existing Conditions Analysis
- Level of Service Analysis
- Funding Analysis
- Summary Report



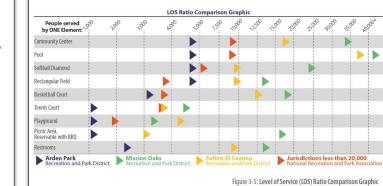
### **PROCESS** LISTENING TO THE COMMUNITY



|                                     | Arden Park         |
|-------------------------------------|--------------------|
| Park Element                        | District           |
| Community Center                    | 1 for 4,864 people |
| Pool                                | 1 for 4,864 people |
| Softball Diamond                    | 1 for 4,864 people |
| Rectangular Field                   | 1 for 4,864 people |
| Basketball Court                    | 1 for 3,242 people |
| Tennis Court                        | 1 for 1,216 people |
| Playground                          | 1 for 1,216 people |
| Picnic Area,<br>Reservable with BBQ | 1 for 1,216 people |
| Restrooms                           | 1 for 2,432 people |

|                                     |    | Mission | Fulton -  | NRPA         |  |
|-------------------------------------|----|---------|-----------|--------------|--|
| Park Element                        |    | Oaks    | El Camino | Jurisdiction |  |
| Community Center                    | 1: | 34:989  | 18,501    | 8,504        |  |
| Pool                                | 1: | 69,978  | 37,001    | 8,637        |  |
| Softball Diamond                    | 1: | 34,989  | 12,334    | 5,503        |  |
| Rectangular Field                   | 1: | 13,996  | 9,250     | 3,933        |  |
| Basketball Court                    | 1: | 17,495  | 12,334    | 3,750        |  |
| Tennis Court                        | 1: | 4,665   | 3,700     | 2,723        |  |
| Playground                          | 1: | 4,374   | 3,364     | 1,986        |  |
| Picnic Area,<br>Reservable with BBQ | 1: | 17,495  | 3,083     |              |  |
| Restrooms                           | 1: | 13,996  | 9,250     |              |  |

Table 3-3: Comparison Level of Service Ratios



|                                  | IDEAL AMEN                                       | ITY RAT  | IOS  |   |        |
|----------------------------------|--|----------|------|---|--------|
|                                  | RESIDENTS SERVED BY A<br>SINGLE AMENITY INSTANCE |          |      | AMOUNT OF ONE AMENITY<br>PER 1,000 PEOPLE |        |
| BENCHMARKED AMENITY              |  |          | ITEM | % SINGLE AMENITY                          | PEOPLE |
| All-Abilities Playground         |  | 26,500   | :1   | 4%  | :1,000 |
| Basketball Court (Full)          | **   | 2,000    | :1   | 49%                                       | :1,000 |
| Basketball Court (Half)          | <b>****</b>                                      | 4,400    | :1   | 23%                                       | :1,000 |
| Multi-Use Athletic Field         | **   | 2,000    | :1   | 49%                                       | :1,000 |
| Play Element                     | ********   | 8,800    | :1   | 11%                                       | :1,000 |
| Playground                       | 1Ŷ   | 1,500    | :1   | 68%                                       | :1,000 |
| Reservable Picnic Area, Small    | <b>****</b>                                      | 6,600    | :1   | 15%                                       | :1,000 |
| Reservable Picnic Area, Large    | ********   | 8,800    | :1   | 11%                                       | :1,000 |
| Tennis Court                     | 00000  | 4,400    | :1   | 23%                                       | :1,000 |
| PRIORITY AMENITY                 |  |          |      |   |        |
| Community Garden                 | ******   | 8,800    | :1   | 11%                                       | :1,000 |
| Dog Park                         | 000000000000000                                  | 13,200   | :1   | 8%  | :1,000 |
| Dog Parklet                      | 000000000000000                                  | 13,200   | :1   | 8%  | :1,000 |
| Pump Track (Bike Park)           |  | 26,500   | :1   | 4%  | :1,000 |
| Skate Park                       |  | 26,500   | :1   | 4%  | :1,000 |
| Water Play, Pool                 | ************                                     | 26,500   | :1   | 4%  | :1,000 |
| Water Play, Spray Park           | *************                                    | 26,500   | :1   | 4%  | :1,000 |
| SECONDARY AMENITY                |  |          |      |   |        |
| Fitness Equipment Cluster        | 000000000000000000                               | 13,200   | :1   | 8%  | :1,000 |
| Handball Court / Wall Ball       | <b>****</b> **                                   | 6,600    | :1   | 15%                                       | :1,000 |
| Horseshoe Pit / Bocce Ball Court | ******   | 6,600    | :1   | 15%                                       | :1,000 |
| Outdoor Classroom                | ••••••••••••••••••••••••••••••••••••••           | 26,500   | :1   | 4%  | :1,000 |
| Performance Space                | <b>***********</b> ©                             | 13,200   | :1   | 8%  | :1,000 |
| Teen Outdoor Space               | ******   | 8,800    | :1   | 11%                                       | :1,000 |
| Table 5-4: Ideal Amenity Ratios  | 🖞 = 0 people 🕴 =                                 | 1,000 pe | ople | 0% Amenity 100% Ar                        | nenity |





### PROCESS

#### ROUND #2 DEC 2022 - JUNE 2023 **VISIONING & PRIORITIZATION** Long-Recreation Funding Range Analysis Needs Vision Parks & Parks & Fac. Partner-Established ship Facilities Development Areas **Community Workshops Board of Directors**

### VISIONING & PRIORITIZATION

- Long-Range Vision
- Parks & Facilities Development
- Recreation Needs
- Parks & Facilities Established Areas
- Funding Analysis
- Partnership



Semeria

### **PROCESS** VISIONING & PRIORITIZATION

#### MILPITAS PARKS AND RECREATION MASTER PLAN

#### MISSION

The City of Milpitas Recreation and Community Services Department's mission is to enrich our community through exceptional programs and services. Our vision is a Milpitas where all residents have access to excellent, affordable, innovative and well-run recreation activities, programs, facilities and community services. Our work encourages cultural unity and hometown pride, creates a sense of place, supports economic development, promotes health and wellness, fosters human development, addresses important social service needs and adds fun to the lives of those who live and work in Milpitas.

#### VISION

Create, enhance and sustain a comprehensive, connected system of parks and recreation programs that nurtures and inspires the Milpitas Community.

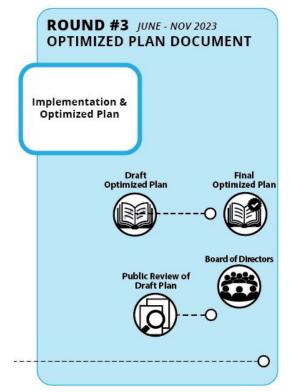




7.8 18



### PROCESS



### **OPTIMIZED PLAN DOCUMENT**

• Implementation & Optimized Plan

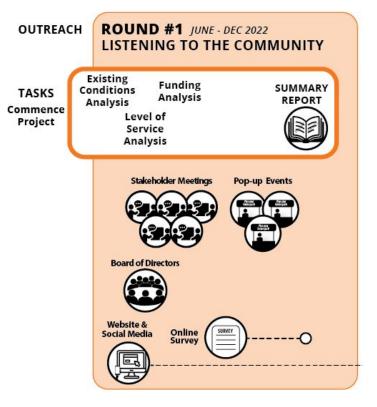


### **PROCESS** OPTIMIZED PLAN DOCUMENT





## **COMMUNITY ENGAGEMENT**



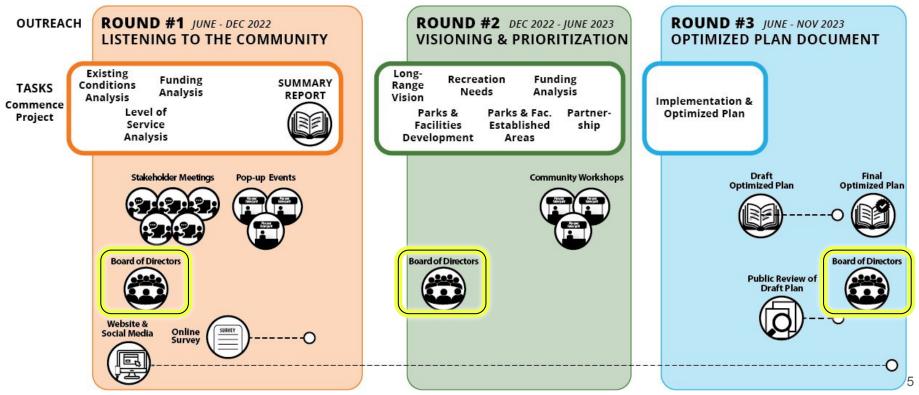
- Website is Live!
- Stakeholder Meetings
  - Tuesday afternoons beginning in August
- Board Workshop Tonight, 8/17
- Online Survey
  - Concurrent with Pop-up Events in Fall 2022
- Pop-up Events Round 1
  - Rosemont Community Day, Sat. 10/1
  - Halloween at Hagan, Sat. 10/29
  - Tree Lighting, Sun. 11/27
- Community Workshops Round 2

Hosted at CRPD Facilities such as Hagan Community Center, Neil Orchard Senior Activities Center, White Rock Community Clubhouse



## **COMMUNITY ENGAGEMENT**

### **BOARD OF DIRECTORS**





### **COMMUNITY INPUT** (Fall 2022)

- Community Survey
- Community Events
  - Oct 1 Rosemont
    Community Day
  - Oct 29 Halloween at Hagan
  - Nov 27 Tree Lighting

### **OPTIMIZED PLAN**

- Ongoing
  - Existing Conditions Analysis
  - Level of Service Analysis
  - Funding Analysis
- Upcoming
  - Long-range Vision
  - Parks & Facilities
    Development
  - Recreation Needs
  - Park & Facilities
    Established Areas
  - Funding Analysis
- Community Workshops

## **NEXT STEPS**

### YOUR HOMEWORK.

- Spread the word!
- Visit the project website <u>www.crpd.com/optimizedplan</u>
- Share more of your thoughts in the Community Survey COMING SOON
- Participate at the
  Community Events



## **THANK YOU!**

www.crpd.com/**OptimizedPlan** 



### **QUESTIONS & COMMENTS**

www.crpd.com/**OptimizedPlan**